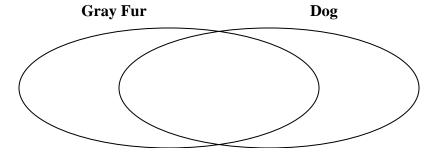


Solve each problem.

Math

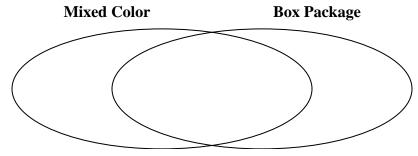
1) The table below shows the physical traits of several pets in a pet shelter. Use the chart to fill in the Venn Diagram.

	Bubbles	Sparkles	Emily	Alfus	Fluffy	Lucky
Fur Color	Brown	Gray	Gray	Gray	Brown	Brown
Type	Dog	Dog	Cat	Dog	Dog	Dog



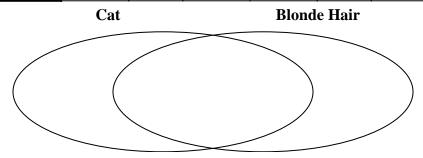
2) The table below shows the attributes of several types of candy. Use the chart to fill in the Venn Diagram.

	Dubbles	Ribbles	Fidgies	Banonza	Yum-Yums	Googlies
Color	Uniform	Mixed	Mixed	Mixed	Uniform	Mixed
Package	Box	Box	Bag	Box	Box	Box



3) The table below shows the physical traits of different students. Use the chart to fill in the Venn Diagram.

	Sam	Jane	Carl	Faye	Tom	Vicky
Pet	Dog	Cat	Cat	Cat	Cat	Cat
Hair Color	Blonde	Red	Blonde	Blonde	Red	Blonde



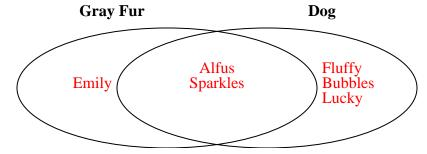
Name:



Solve each problem.

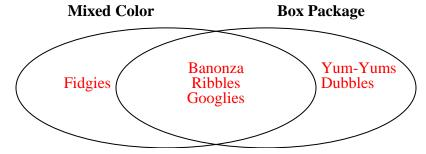
1) The table below shows the physical traits of several pets in a pet shelter. Use the chart to fill in the Venn Diagram.

	Bubbles	Sparkles	Emily	Alfus	Fluffy	Lucky
Fur Color	Brown	Gray	Gray	Gray	Brown	Brown
Type	Dog	Dog	Cat	Dog	Dog	Dog



2) The table below shows the attributes of several types of candy. Use the chart to fill in the Venn Diagram.

	Dubbles	Ribbles	Fidgies	Banonza	Yum-Yums	Googlies
Color	Uniform	Mixed	Mixed	Mixed	Uniform	Mixed
Package	Box	Box	Bag	Box	Box	Box



3) The table below shows the physical traits of different students. Use the chart to fill in the Venn Diagram.

	Sam	Jane	Carl	Faye	Tom	Vicky
Pet	Dog	Cat	Cat	Cat	Cat	Cat
Hair Color	Blonde	Red	Blonde	Blonde	Red	Blonde

